# PEELHUNT

# **Buy** 18 May 2012

# Primary Health Properties<sup>#</sup>

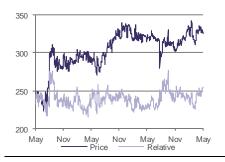
#### Data Price 325p Target price 345p Market cap £223.6m No. shares (prior to placing) 68.4m Free float 100% FTSE SmallCap Index Sector Real Estate Next news Aug - Interims 100.0% **UK** sales

#### **Description**

Engaged in the generation of rental income and capital growth through investment in UK primary health care property, leased primarily to GPs, Primary Care Trusts, health authorities and associated health care users.

#### **Performance**

Source: Bloomberg



## **Analyst**

Keith Crawford +44 (0) 20 7418 8973 James Carswell +44 (0) 20 7418 8903 James.Carswell@peelhunt.com

Kate Barlow +44 (0) 20 7418 8878 Kate.Barlow@peelhunt.com

#### **Specialist Sales**

Hayden Ballard +44 (0) 20 7418 8870 Hayden.Ballard@peelhunt.com

# £19m equity fundraising for further acquisitions

PHP completes a £19m placing at a tight discount in order to expand the portfolio with earnings accretive acquisitions. The company outlines £67m of potential acquisitions – we assume £55m (incl. commitments and capex) is actually spent this year (previously £50m). We reduce our FY12 forecasts very marginally (largely due to dilution from 6.2m new shares issued today) but upgrade our FY13 and FY14 forecasts (due to a higher acquisition rate). Over the medium to long term, today's placing should help bridge the uncovered dividend and, with the shares yielding a high 5.7% dividend, we retain our Buy recommendation on one of the best long-term performing stocks in the sector.

# **Key Highlights**

- £19m raised (c£18.4m net of costs) as a cashbox placing approximately 9.1% of the shares currently in issue. The issue price of 305p represents:
  - a tight 6.2% discount to yesterday's closing price (325p);
  - a 4.3% discount to the EPRA NAV per share of 319p, as reported Dec'11.
  - a 5.7% discount to the theoretical ex-rights price (TERP) of 324p.
- **Dilution is minimal** due to the tight discount between the issue price and NAV.
- £79m firepower: comprised £60m available debt and today's £19m equity.
- **Use of proceeds**: a clear and strong pipeline of opportunities is in place, with approximately £25m of assets with heads of terms agreed and PHP are bidding for, or are in negotiations on, a further £42m of acquisitions.
- The short-term cash drag should be minimal as the proceeds can be used to reduce the revolving credit facility until proceeds are spent on acquisitions. See page 2 for our acquisition assumptions.

## FY12 forecasts reduced marginally but FY13 and FY14 forecasts upgraded

- We slightly reduce our FY12 Adj. NAV forecast by 0.9% from 329p to 326p accounting for the small dilution and associated costs of the equity fundraise.
- Our FY 12 Adj. EPS forecast reduces very marginally to 14.5p (from 14.7p), largely for the dilution and adjustments to our acquisition rate (see page 2).
- The fund raising and subsequent acquisitions will be accretive to 2013 and 2014 EPS numbers and we upgrade by 2.4% and 5.8% respectively.

#### Stats

Source: Company accounts, Peel Hunt estimates

Y/E Dec	Net Op Inc (£m)	Adj PBT (£m)	Adj EPS (p)	EPS growth (%)	DPS (p)	PER (x)	Div yield (%)	NAV/H'line (p)	NAV/3net (p)	Prem/H'line (%)	Prem/3net (%)
2011A	25.1	9.7	14.5	n/a	18.0	22.5	5.5%	319	246	2.6%	32.8%
2012E	27.2	10.5	14.5	n/a	18.5	22.5	5.7%	326	259	0.3%	26.0%
2013E	31.2	12.7	17.0	17.2%	19.0	19.2	5.8%	338	272	-3.3%	20.4%
2014E	33.9	13.6	18.3	7.7%	19.5	17.9	6.0%	351	285	-7.0%	14.7%

<sup>\*</sup>Corporate client of Peel Hunt

# PHP discloses a £67m acquisition pipeline

Like last year's small cashbox fund raising (also raised at 305p) of £15.6m (net), today's funds will be used for earnings-enhancing acquisitions. In addition to the £67m in potential acquisitions outlined in the announcement, we understand further assets are available for purchase and are in various stages of being identified or appraised.

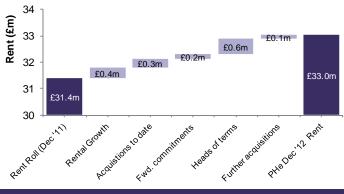
- Our £55m assumption on acquisition/capex includes forward commitments for this year (£11m), acquisitions which the company has already completed (£7m) and £5m of capex projects.
- In FY11, PHP acquired £48m of properties, and with PHP's strong pipeline, we believe our assumption for a further £32m acquisitions this year to be very attainable (although dependent on market conditions).
- From these acquisitions and forward commitments, we expect additional rental income of £1.2m and a further £400k from organic rental growth (2.5%). This should offset the higher finance expenses (following the comprehensive refinancing announced last month) and today's small dilution.

Table 1: Rent Roll Bridge
Source: Company documents, Peel Hunt estimates

	Rent	Assumption
Rent Roll (Dec '11)	£31.4m	
Organic Rental Growth	+£0.4m	2.5% growth
£7m acquisitions to date	+£0.3m	6.0% yield
£11m forward commitments in 2012	+£0.2m	Sept '12 completion, 6.0% yield
£25m heads of terms agreed	+£0.6m	Aug '12 completion, 6.0% yield
£12m further acquisitions	+£0.1m	Sept '12 completion, 6.0% yield
TOTAL rent for 2012 (PHe):	£33.0m	

**Chart 1: Rent Roll Bridge** 





# Impact on the NAV

The dilution from the additional shares raised is as follows:

- The pro-forma Adj. NAV (Dec '11) is reduced by just -0.6% to 317p.
- The basic balance sheet NAV (including derivative liabilities) is actually enhanced by +1.7% due to the premium the shares currently trade on to the basic NAV (due to the derivative liability).
- Our Adj. NAV FY12 forecast is also reduced marginally to 326p (from 329p) once £55m of acquisitions, capex and commitments are assumed within the year.

Table 2:Pro forma historic balance sheet – as at Dec 2011

Source: Company accounts, Peel Hunt estimates

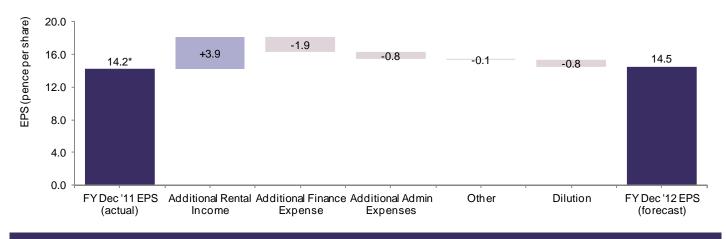
				Dec '11	
Net borrowings       -301.3       18.4       -282.8         Other net assets       -56.2       -56.2         Basic net assets       168.1       186.5         Adjust for derivative liability       49.5       49.5         Adjusted Net Assets       217.6       236.0         Number of shares (millions)       68.3m       6.2m       74.5m         Basic NAV per share (p)       246.2p       250.4p       +1.7%	£m	Dec '11	Placing	adjusted	
Other net assets       -56.2       -56.2         Basic net assets       168.1       186.5         Adjust for derivative liability       49.5       49.5         Adjusted Net Assets       217.6       236.0         Number of shares (millions)       68.3m       6.2m       74.5m         Basic NAV per share (p)       246.2p       250.4p       +1.7%	Investment properties	525.6		525.6	
Basic net assets       168.1       186.5         Adjust for derivative liability       49.5       49.5         Adjusted Net Assets       217.6       236.0         Number of shares (millions)       68.3m       6.2m       74.5m         Basic NAV per share (p)       246.2p       250.4p       +1.7%	Net borrowings	-301.3	18.4	-282.8	
Adjust for derivative liability       49.5       49.5         Adjusted Net Assets       217.6       236.0         Number of shares (millions)       68.3m       6.2m       74.5m         Basic NAV per share (p)       246.2p       250.4p       +1.7%	Other net assets	-56.2		-56.2	
Adjusted Net Assets         217.6         236.0           Number of shares (millions)         68.3m         6.2m         74.5m           Basic NAV per share (p)         246.2p         250.4p         +1.7%	Basic net assets	168.1		186.5	
Number of shares (millions)       68.3m       6.2m       74.5m         Basic NAV per share (p)       246.2p       250.4p       +1.7%	Adjust for derivative liability	49.5		49.5	
Basic NAV per share (p) 246.2p 250.4p +1.7%	Adjusted Net Assets	217.6		236.0	
Basic NAV per share (p) 246.2p 250.4p +1.7%					
· · · · · · · · · · · · · · · · · · ·	Number of shares (millions)	68.3m	6.2m	74.5m	
Adj. NAV per share (p) 318.7p 316.8p -0.6%	Basic NAV per share (p)	246.2p		250.4p	+1.7%
	Adj. NAV per share (p)	318.7p		316.8p	-0.6%

# Impact on EPS

We have marginally reduced our FY12 EPS forecast from 14.7p to 14.5p. This is to account for today's dilution, adjustments to our acquisition assumptions and other small adjustments in our model (rent roll and finance expense). The following chart demonstrates the EPS bridge between last year's EPS (restated for the April 2011 equity issue) and our FY Dec '12 forecast. Included in the +3.9p/£2.7m additional rental income is the £1.6m rental income outline in Chart 1 and the remaining £1.1m comprises the full year effect of acquisitions completed last year.

Chart 2: EPS Bridge post equity fundraise

Source: Company accounts, Peel Hunt estimates (\* FY Dec '11 EPS restated to account for the April 2011 fund raising)



 The -0.8p of dilution to the Adj. EPS is partially offset by the £55m of acquisitions, commitments and capex assumed for this year (was £50m previously). Our full acquisition assumptions are shown in Table 1 and Chart 1 on page 2.

We upgrade our FY13 EPS forecast by +2.4% and FY14 by +5.8%.

- Our EPS forecasts for later years are boosted once earnings-accretive acquisitions are complete and the full year effect is recognised.
- Our dividend forecast increases by 0.5p each year (from 18.5p in 2012) for the next three years and becomes 94% covered by Dec '14.

**Table 3:Our New Forecasts** 

Source: Company accounts, Peel Hunt estimates

	2011A	2012E		201	3E	2014E	
	Actual	New	Old	New	Old	New	Old
Recurring PTP (£m)	9.7	10.5	10.0	12.7	11.4	13.6	11.8
Adj. EPS (p)	14.5	14.5	14.7	17.0	16.6	18.3	17.3
EPRA NAV (p)	319	326	329	338	341	351	354

# The investment case for PHP remains unchanged

The income stream remains very stable and secure:

PHP is a high dividend yielding stock underwritten by very long leases and a strong underlying rental covenant. It is also, in our opinion, one of the best and most stable long-term performers in the real estate sector. Furthermore:

- Today's placing (18 May) follows the successful refinancing of PHP's debt facilities. The company now has just £30m of debt maturing before 2014 and £60m remains undrawn and available from other facilities for acquisitions (after commitments).
- Today's placing is notable for its very tight discount to EPRA NAV (4.3%), emphasising the very secure income stream, as detailed below:
- 1 The income stream remains very stable and secure:
  - Near 100% occupancy
  - 90% of rental income backed by Government funding
  - Very long average lease length of 16 years
  - 67% of rent expires in over 15 years and just 2% expires within five years
  - Strong track record of between 2.5-3.5% rental growth per annum.
  - High quality and modern buildings
  - PHP owns centres covering just c2.5% of the UK population significant room for expansion.

Yields are conservative and stable compared with other assets classes

2 Yields on medical centres, as well as being less volatile than other sectors, are in our opinion conservative when compared to other real estate asset classes and do not fully factor in the security of the income stream.

Chart 3: PHP yields less volatile than general real estate

Source: Company accounts, IPD, Peel Hunt estimates

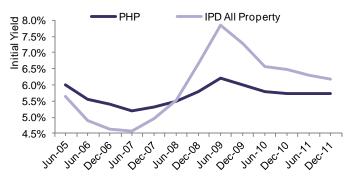


Table 4:PHP yields are conservative in our opinion

Source: Company accounts, IPD, Peel Hunt estimates

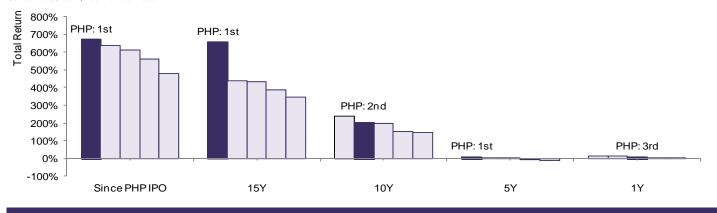
Asset Class	Initial Yield
PHP Property Portfolio	5.74%
IPD All Property	6.19%
IPD All Retail	6.01%
IPD All Office	5.97%
IPD City Office	5.11%
IPD Retail Warehouse	5.79%

Historically, PHP outperforms the general real estate market

3 Whilst past performance is not necessarily a guide to future performance, it is worth noting that PHP has been one of the best performers (total return) in the sector on almost any time frame:

**Chart 4: Total Return Performance** 





Recom	Recommendation structure and distribution as at 18 May 2012					
Buy	> +10% expected absolute price performance over 12 months	158	53			
Hold	+/-10% range expected absolute price performance over 12 months	101	34			
Sell	> -10% expected absolute price performance over 12 months	37	12			

#### Peel Hunt...

	Sha	areholding (%) he	ld by			during the last 12 months		
		Company in	PH in Company	makes a market in this	is broker to	company for the	has acted as a sponsor/broker/NOMAD/ financial advisor for an offer of securities from	
Company	Analyst	PH (>3%)	(>3%)	company	this company	banking services	this company	
DHD				V	V	· ·		

### **Recommendation history**

Company	Date	Rec	Date	Rec	Date	Rec	Date	Rec
PHP	20 Nov 09	Buy						

This material was prepared by Peel Hunt LLP, which is authorised and regulated in the United Kingdom by the Financial Services Authority (FSA) and is a member of the London Stock Exchange. This document must be treated as a marketing communication for the purposes of Directive 2004/39/EC as it has not been prepared in accordance with legal requirements designed to promote the independence of research; and although Peel Hunt LLP is not subject to any prohibition on dealing ahead of the dissemination of investment research, Peel Hunt LLP applies this prohibition through its internal systems and controls.

The analyst or analysts responsible for the content of this marketing communication certify that: (1) the views expressed and attributed to the research analyst or analysts in the report accurately reflect their personal opinion(s) about the subject securities and issuers and/or other subject matter as appropriate; and, (2) no part of their compensation will be directly or indirectly related to the specific recommendations or views contained in this research report. Peel Hunt has effective organisational and administrative arrangements set up within the firm for the prevention and avoidance of conflicts of interest with respect to research recommendations, including information barriers.

This document is for the use of the addressees only and is not intended for nor should be disseminated to Retail Customers as defined in Directive 2004/39/EC. It may not be copied or distributed to any other person without the written consent of Peel Hunt LLP and may not be distributed or passed on, directly or indirectly, to any other class of persons, Peel Hunt LLP may in its discretion distribute this document to any other person to whom it could lawfully be distributed by an unauthorised person and without its content being approved by an authorised person. This document has been prepared using sources believed to be reliable, however we do not represent it is accurate or complete. Neither Peel Hunt LLP, nor any of its partners, members, employees or any affiliated company accepts liability for any loss arising from the use of this document or its contents. It is provided for informational purposes only and does not constitute an offer to sell or a solicitation to buy any security or other financial instrument. While we endeavour to update on a reasonable basis the information and opinions contained herein, there may be regulatory, compliance or other reasons that prevent us from doing so. The opinions, forecasts, assumptions, estimates, derived valuations and target price(s) contained in this material are as of the date indicated and are subject to change at any time without prior notice. This research does not constitute a personal recommendation and the investments referred to may not be suitable for the specific investment objectives, financial situation or individual needs of recipients and should not be relied upon in substitution for the exercise of independent judgement. Past performance is not necessarily a guide to future performance and an investor may not get back the amount originally invested. The stated price of any securities mentioned herein is not a representation that any transaction can be effected at this price.

Peel Hunt LLP, its partners, members, employees or any affiliated company may have a position or holding in any of the securities mentioned herein or in a related instrument. This document is approved for communication by Peel Hunt LLP in the UK and to EEA market professionals who have registered with Peel Hunt LLP to receive such information. Please note that the share price used in this note was the mid-market price at the close of business on the previous trading day.

Unless otherwise stated, Peel Hunt LLP owns the intellectual property rights and any other rights in all material contained in this document. No part of this document may be modified, photocopied or duplicated in any form by any means or redistributed, transmitted, published or derivative works created from this document without the prior consent of Peel Hunt LLP. By accepting this document you agree that you have read the above disclosure and to be bound by the foregoing limitations / restrictions.

#### Peel Hunt LLP - US Disclosure

This research is distributed to US investors by Enclave Capital LLC., which is a member of Financial Industry Regulatory Authority (FINRA) and Securities Investor Protection Corporation (SIPC). There is no common control or ownership between Enclave Capital LLC and Peel Hunt LLP. All transactions by any US person in the securities mentioned in this report must be effected through Enclave Capital LLC, and not Peel Hunt LLP. Peel Hunt LLP accepts responsibility for the contents of this report and it has not been altered in any way by Enclave Capital LLC. Peel Hunt LLP and/or its affiliates may hold 1% or more of any class of common equity securities in the issuer that this publication covers. Disclosures in relation to Peel Hunt LLP and/or any affiliate's role in: (1) managing or co-managing a public offering of securities for the issuer; (2) receiving compensation for investment banking services from the issuer in the past 12 months; (3) expecting or intending to receive compensation for investment banking services from the issuer in the next three months; and, (4) making a market in the issuers securities; are set out in the main disclosure section of this publication.

Peel Hunt LLP Moor House 120 London Wall London EC2Y 5ET T: +44 (0) 20 7418 8900 F: +44 (0) 20 7417 4646